## We invite you to sign up to volunteer using an online program!



This program offers an easy way to sign up, get an email reminder, help us have your current contact information, give our parish leadership statistics (for example this year we have 944 volunteer pre-festival and festival slots) and more!

Follow these simple instructions to volunteer for any of the 944 time slots.

Go to our website: <u>www.guardian-angels.org</u>, click on the **Menu** button click on **Fall Festival**.



and then



Click the Sign Up using our ONLINE PROGRAM link.
SignUp page opens to Guardian Angels Fall Festival 2022.



Dashboard

Organize +

My Invitations -

My Tools +

Idea Center +

Manage this page x

## 2022 Guardian Angels Fall Festival

Dear Volunteers,

We want to thank everyone in advance for your interest. Without this help of hundreds of volunteers a fundraising event such as the Guardian Angels' 2022 Fall Festival would not happen!

Remember that it is important to remain flexible. We do our best to accommodate all preferences, however roles are taken on a first come, first served basis. The earlier you sign up, the better your chances are of getting the exact role that you want to fulfill.

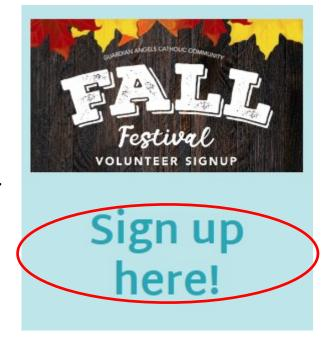
Please note that the minimum age for Alcohol volunteers is 21 years and Gambling volunteers is 18 years!

Our Information Counter/Volunteer Check-in tables will be available on the upper level during the Saturday and Sunday of the Festival.

If you have any further questions please feel free to contact us!

Thank you!

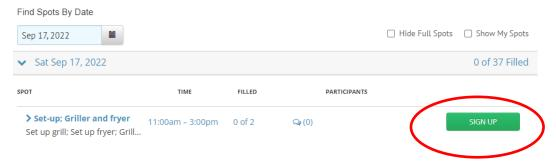
Your 2022 Fall Festival Committee



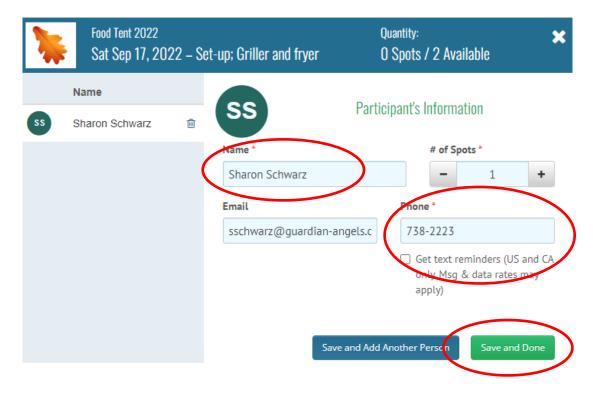
3. Click on the **Event** you want to sign up for.



4. Click **Sign Up** for the time slot you want to work.



- 5. Confirm your Participant's Information.
- 6. Enter your **Name**, leave the phone number as is, make sure your **Email** is correct, select the **number of Spots** (if two of you are registering for the same slot using the same email address select 2 spots). Enter your **Phone number** and check box for Text reminders.
- 7. Click Save and Done.



You are done. Thank You!